

LINCOLNSHIRE SOUTH QUEEN'S PLATINUM JUBILEE CHALLENGE BADGE

TO CELEBRATE THE QUEEN'S 70th ANNIVERSARY





Winning design by Erica aged 15 of 2nd Welton Guides
In line with Girlguiding branding, the final badge has been slightly tweaked



- This challenge can be undertaken by any member of Girlguiding (Rainbows, Brownies, Guides, Rangers, Young Leaders, adult volunteers and Trefoil).
- To earn the badge, individuals must complete 25 activities from the list of 70 (we picked 25, as The Queen was 25 years old when she ascended to the Throne).
- It is 25 clauses, regardless of age of the individual completing the badge; if Units wish to increase the number of clauses to make it more challenging for older girls, they can do so at their own discretion.
- Activities can be completed, in any order, remotely by individual members or as part of a Unit meeting and/or at a Unit, District or Division event.
- Any Unit Leader can sign off the badge, as long as they have seen the evidence of 25 challenges completed. If the Leader has seen evidence and signed off the badge, we do not need to see the evidence.
- Leaders to order in bulk on behalf of the girls in their Units; individual orders from parents will not be accepted.

.....

Please complete the form below to order badges:

Leader's Name			Membership Number	
Name of Unit				
Email Address				
Delivery Address				
No. of badges required		@ 50p* each	£	
Add Postage & Packing Costs (as per the table below)			£	
Total Cost (if paying via PayPal <u>add</u> fees)			£	

^{* 50}p for Girlguiding Lincolnshire South County members / £1 for out of County Members

PAYMENT OPTIONS:

- 1. Cheques made payable to 'Lincolnshire South Guide Association'.
- 2. **BACS** to Lincolnshire South Guide Association. Sort code 20-11-13 | Account number 00437697 putting <u>your name</u> as reference.
- 3. PayPal (don't forget to add fees) to: paypal.me/GirlguidingLincsSout

Postage <i>and</i> Packaging - Updated 11 Apr 22	1 st Class	2 nd Class
Up to 4 badges (Single A5 envelope)	£1.00	£0.73
5 - 27 badges (Small letter Box up to 100g)	£1.62	£1.22
28 - 80 badges (Large letter Box up to 250g)	£2.33	£1.93

81 - 160 badge	e (2 x large letter boxes as a small parcel up to 2kgs)	£5.01	£3.91
161+ badges (Medium parcel - 2kgs+) - Please email for postage & packaging quote			

Please return completed forms to: secretary@gglincssouth.org or post to Jude McAlister, County Secretary, 34 Woodvale Avenue, LINCOLN, LN6 3RD

An acknowledgement email for your order will be sent - this will also confirm that the correct postage & packaging costs has been paid plus any PayPal fees added; please allow for 2-3 weeks for delivery once we have the badges in stock.

QUEEN'S PLATINUM JUBILEE CHALLENGE BADGE

Complete 25 activities to earn the badge. There are 70 challenges to choose from.

No.	Description	Done
1	Craft: Make a crown and wear it for the day.	
2	Craft: Make a Queen's Guardsman out of an empty toilet or kitchen roll.	
3	Cooking/Baking: The Queen's favourite breakfast is kippers; try some.	
4	Craft: Make a Queen's head suncatcher.	
5	Craft: Draw or colour in the Union Jack flag.	
6	Craft: The Queen's favourite dog is a corgi, draw a picture of one.	
7	Craft: Make bunting and hang it up to display it.	
8	Craft: Draw a picture of The Queen.	
9	Activity: The Queen's favourite colour is blue; wear blue for the day.	
10	Game: Complete the Royal Family crossword included in this pack-up.	
11	Craft: Draw a red London bus.	
12	Cooking/Baking: The Queen's favourite fruit is strawberries, have some with cream or ice cream.	
13	Craft: Make your own Royal flag and hang it up.	
14	Game: Complete the Royal Family quiz included in this pack-up.	
15	Craft: The Queen is the only person allowed to drive without a licence; design a driving licence for The Queen.	
16	Activity: Write a short paragraph about your favourite Royal.	
17	Craft: Draw a picture of your favourite member of the Royal Family.	
18	Craft : The Queen's coronation was on 6 February 1952. This was also the year that the first Mr Potato head was sold. Make your own Mr Potato Head.	
19	Craft: Draw the Royal Family tree showing who will be our next King or Queen.	
20	Craft: Make a model castle out of any material you like.	
21	Craft: The Queen owns an elephant, 2 giant turtles, a jaguar and pair sloths who live in London Zoo. Draw a picture of one of these animals.	
22	Cooking/Baking: Try or make Queen of Hearts jam tarts.	
23	Craft: Design a stamp.	
24	Activity: The Queen invented a new breed of dog when one of her corgi's had a puppy with one of her dachshunds - this new breed is called a dorgi. What breed of new dog would you make?	
25	Craft: Draw a picture of your favourite Queen's crown.	

26	Craft: Make a Union Jack cootie-catcher/fortune teller. Template included in	
20	this pack-up. Colour in/fill in the rest of the cootie-catcher.	
27	Game: The Queen owns many racehorses, have a pretend horse race with friends.	
28	Activity: Do you know the National Anthem? Learn the first verse and sing it. Words are included in the back of this pack-up.	
29	Craft: Make a Hama bead Union Jack flag.	
30	Craft: A picture of The Queen's head is on all our money, design your own money with a picture of your head on it.	
31	Cooking/Baking: Design a birthday cake fit for The Queen.	
32	Cooking/Baking: Make jubilee crown biscuits.	
33	Craft: The Queen loves horses and has many; make your own paper craft horse.	
34	Craft: Make a paper plate Queen's Golden Coach.	
35	Craft: Paint a rock with a jubilee theme and leave it for others to find.	
36	Craft: The Queen technically owns all of the swans in the UK; paint a swan.	
37	Craft: Make a lollipop stick Queen's Guard.	
No.	Description	Done
38	Cooking/Baking: Make an edible Union Jack.	Done
39	Game: The Queen owns around 200 racing pigeons, make a paper aeroplane and	
37	decorate it to look like a pigeon. Have a pigeon race with your friends.	
40	Craft: Make a jubilee hand drum.	
41	Craft: Make a Union Jack felt flower brooch.	
42	Craft: The Queen works at Buckingham Palace, learn to draw Buckingham Palace and create your own picture of it. Instructions included.	
43	Craft: Make a jubilee rag wreath.	
44	Craft: Make a Queen puppet with a wooden spoon.	
45	Activity: In 1937, The Queen was a Girl Guide at the 1 st Buckingham Palace Company. The Guide unit practiced pitching tents, cooking on a campfire, and learning first aid. Try ones of these activities.	
46	Activity: Have a tea party.	
47	Craft: Make a Queen's sceptre.	
48	Activity: The Queen does a Christmas broadcast every year to the nation, what would your Christmas broadcast say? Film your Christmas broadcast.	
49	Craft: Make patriotic paper chains and hang them up.	
50	Activity: The Queen waves to the crowds, practise your royal wave.	
51	Activity: Take part in a street party.	
52	Craft: Send The Queen a card.	
53	Activity: Whilst a Girl Guide, The Queen did lots of badges - design a badge you think The Queen would have earned.	
54	Activity: Write a poem about The Queen.	
55	Cooking/Baking: Decorate a gingerbread man as The Queen.	
56	Craft: The Queen's coronation bouquet was made up of white flowers. Make your own bouquet of paper flowers with white being the main colour.	
57	Craft: Make a queen peg doll.	
<u> </u>		1

58	Activity: The Queen's full name is Elizabeth Alexandra Mary which of these is your favourite? If you were a Queen what would you like to be called?	
59	Game: Complete The Queen/Corgi maze included in this pack-up.	
60	Craft: Learn to draw The Queen. Instructions included in this pack-up.	
61	Activity: The Queen always carries a handbag and uses it to signal to her ladies in waiting. Use and carry a handbag for the day.	
62	Activity: Make a red, white & blue flower arrangement with real flowers.	
63	Craft: Make a table decoration.	
64	Craft: The Queen always wears a hat, design and make your perfect hat.	
65	Craft: Make a bookmark in the shape of Big Ben.	
66	Cooking/Baking: Coronation Chicken was invented for The Queen's coronation, try some.	
67	Activity: The Queen regularly plants trees, plant a tree, bush or plant.	
68	Craft: During WWII, The Queen joined the Auxiliary Territorial Service where she learnt to drive & maintain vehicles. Make your own toy car that can move.	
69	Craft: Make anything out of Lego to do with The Queen or Royal Family.	
70	Activity: The Queen opens the Houses of Parliament every year with a speech; write your own speech on what you would change in our Country.	

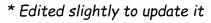
Across

- 2. She will mearer Prize celatory
- 4. Camilla is the Duchess of
- 5. Charles has the title Prince of
- 7. The younger sister of Prince George
- 8. The Queen is a married to *
 Prince

Down

- The younger son of Prince Charles
- 3. She is Queen
- 4. She is married to Prince William
- 5. The Duke of Cambridge
- The eldest child of William and Catherine

© www.ActivityVillage.co.uk



Activity village

ROYAL FAMILY QUIZ

- 1. How many children does The Queen have?
- 2. Who is married to Prince Charles?
- 3. Who is the youngest child of The Queen?
- 4. When did HM Queen Elizabeth II ascend to the Throne?
- 5. What are The Queen's middle names?
- 6. How old was The Queen at the time of her coronation?
- 7. Where do the Royal Family traditionally spend Christmas?
- 8. What was The Queen's childhood nickname?
- 9. What country was Prince Philip born?
- 10. What is The Queen's last name?
- 11. Who is married to Prince William?
- 12. What is the name of Prince Charles' official residence?
- 13. Who was The Queen's father?
- 14. What are Prince Andrew's children called?
- 15. What is The Queen's official birthday parade called?
- 16. How many children does Prince Charles have?
- 17. Who was The Queen's husband?
- 18. Which Royal completed in the 2012 Summer Olympics?
- 19. How many great-grandchildren does The Queen have? Extra points if you can name them!
- 20. Who is the father of Lady Louise Windsor?
- 21. Who is also known as The Princess Royal?
- 22. When was The Queen born?
- 23. What flowers do all royal brides have in their bouquets?
- 24. What football team do Prince William and Prince George support?
- 25. Who was The Queen's sister?



ROYAL FAMILY QUIZ

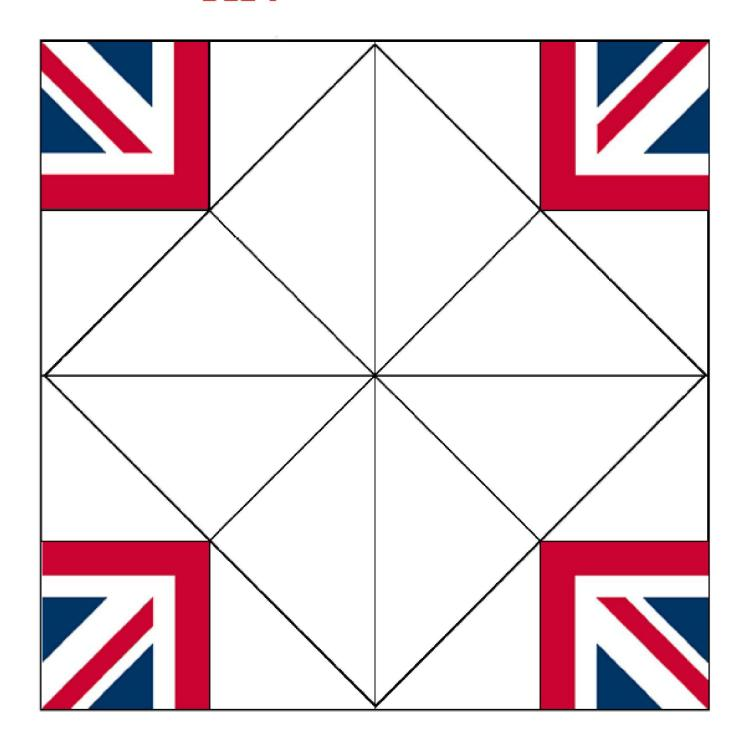
Answers:

- 1. How many children does The Queen have? 4
- 2. Who is married to Prince Charles? Camilla, Duchess of Cornwall
- Who is the youngest child of Queen Elizabeth? Prince Edward, Duke of Wessex
- 4. When did Queen Elizabeth II ascend to the Throne. 6 February 1952
- 5. What are The Queen's middle names? Alexander Mary
- 6. How old was The Queen at the time of her coronation? 27 (25 when she became Queen)
- 7. Where do the Royal Family traditionally spend Christmas? Sandringham
- 8. What was The Queen's childhood nickname? Lilibet
- 9. What country was Prince Philip born? Greece
- 10. What is The Queen's last name? Windsor
- 11. Who is married to Prince William? Catherine, Duchess of Cambridge
- 12. Name is the name of Prince Charles' official residence? Clarence House
- 13. Who was The Queen's father? King George VI
- 14. What are Prince Andrew's children called? Princess Beatrice & Princess Eugenie
- 15. What is The Queen's official birthday parade called? Trooping the Colour
- 16. How many children does Prince Charles have? 2
- 17. Who was The Queen's husband? Prince Philip, Duke of Edinburgh
- 18. Which Royal completed in the 2012 Summer Olympics? Zara Phillips
- 19. How many great-grandchildren does The Queen have? 12 (Savannah Phillips, Isla Phillips, Prince George, Mia Tindall, Princess Charlotte, Lena Tindall, Prince Louis, Archie Mountbatten-Windsor, August Brooksbank, Lucas Tindall, Lilibet Mountbatten-Windsor & Sienna Mozzi)
- 20. Who is the father of Lady Louise Windsor? Prince Edward, Duke of Wessex
- 21. Who is also known as The Princess Royal? Princess Anne
- 22. When was The Queen born? 21 April 1926
- 23. What flowers do all royal brides have in their bouquet? Myrtle
- 24. What football team do Prince William and Prince George support? Aston Villa
- 25. Who was The Queen's sister? Princess Margaret

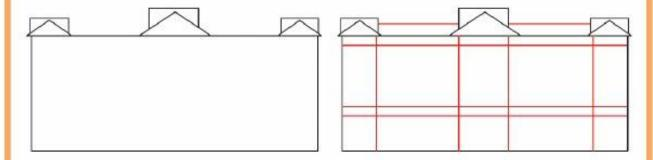


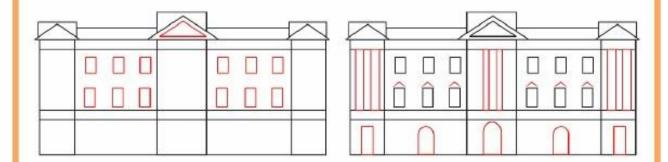
FREE Printable from

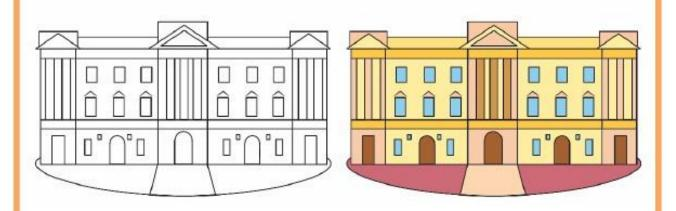
RED TED Art



Learn to Draw Buckingham Palace








Learn to draw with www.ActivityVillage.co.uk - Keeping Kids Busy

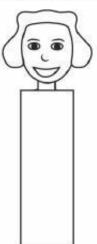
Hunt the Corgi!

The Queen has lost her favourite corgi! Can you help her find him?



Learn to Draw Queen Elizabeth II














Learn to draw with www.ActivityVillage.co.uk - Keeping Kids Busy

CRAFT IDEAS - CROWNS AND QUEENS!

These plus many more ideas are on our Pinterest page





UNION JACKS







OTHERS



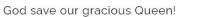








The words of the National Anthem are as follows:



Long live our noble Queen! God save the Queen! Send her victorious, Happy and glorious, Long to reign over us, God save the Queen.



Thy choicest gifts in store On her be pleased to pour, Long may she reign. May she defend our laws, And ever give us cause, To sing with heart and voice, God save the Queen.



Queen Scepter Craft

